



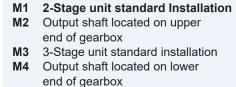


Mounting Configuration

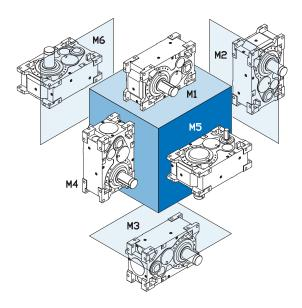
Mounting Position System

For gear units and gear motors, NORD DRIVESYSTEMS specifies between six installation positions from M1 to M6 as shown in the following diagrams. The M1 and M3 mounting surfaces vary between the 2 and 3 stage parallel products.

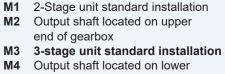
MAXXDRIVE™ 2-Stage Parallel Gear Unit



M5 Output shaft facing downwardsM6 Output shaft facing upwards



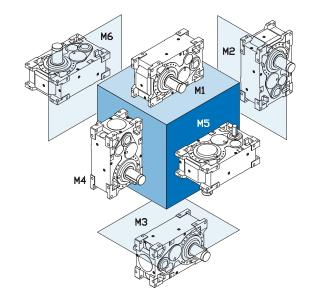
MAXXDRIVE™ 3-Stage Parallel Gear Unit



end of gearbox

Output shaft facing downwards

M6 Output shaft facing upwards



Pivoted and Variable Mounting Positions

If you have any mounting requirements that vary from the standard positions, please consult NORD DRIVESYSTEMS.